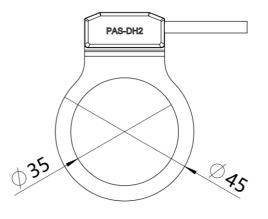
## Pedal Assist Sensor PAS-D12



# Pedal Assist Sensor PAS-D12

Appearance and size





### Installation Instructions







zhou Minsh

#### Description

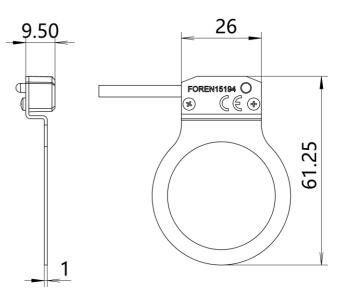
PAS-D12 is a pedal assist sensor for bike, it was combined with 2 parts, one is a disc with 12 magnet, other is a sensor.

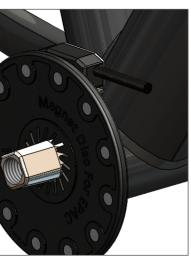
Automatic moving direction detect, so this sensor can check the moving direction while pedaling, sending out signal when forward and stop sending when backwards. There have a indicator on sensor, it can help user to check the sensor is working or not. Or check the installation is correct or not.

#### Specification

• Model	: PAS-D12
• Power	: 5V/2mA
• Signal	: Forward-12Pules Per Circle Reverse -None
<ul> <li>Indicator</li> </ul>	:Red Light
<ul> <li>Material</li> </ul>	: PC
<ul> <li>Wegiht</li> </ul>	:7.8g
Axel Size	:15-15.8mm









#### Suzhou Minshine electronic co ., ltd WWW.MINSHINE.CN